

ACADEMIC OFFICE / Fees Section NATIONAL INSTITUTE OF TECHNOLOGY TIRUCHIRAPPALLI - 620 015, TAMIL NADU, INDIA

NITT/AO/FEES/2024-2025/015

Date: 28/11/2024

CIRCULAR (INSTITUTE FEE)

Sub: Payment of Institute Fees for January Session 2024-2025

Students / Scholars,

You are instructed to pay the institute fee for the **January 2024-2025 semester** through the **Samarth portal** (<u>https://nitt.samarth.edu.in</u>) between **01/12/2024** and **15/02/2025**, as per the instructions provided in the attached annexure.

Fee details for various UG, PG, MS, and Ph.D. programs can be accessed at this link: <u>https://www.nitt.edu/home/academics/fees_section/</u>.

Important Note for 2024 Admitted Students:

Newly admitted students must create a login on the Samarth portal. Step-by-step instructions with screenshots for login creation, payment via education loans, and self-online payment modes are provided in the annexure for your reference.

Important dates for payment of fees:

Without fine	: 01/12/2024 - 15/01/2025
With fine of Rs.500/-	: 16/01/2025 - 31/01/2025
With fine of Rs.1000/-	: 01/02/2025 - 15/02/2025

From there after for every 30 days additional Rs.2000/- will be charged automatically.

Instructions for Institute Fee Payment

- 1. Students are strictly not allowed to make part payments of the institute fee.
- 2. **Students Availing Bank Loans / Scholarships**, such students must pay the institute fee within the stipulated time either:
 - a. By downloading the NEFT challan from the Samarth portal and submitting it to the bank for payment.
 - b. Or by submitting the paid fee receipt to the bank for reimbursement.
- 3. Students under the DASA/SII category are required to pay their fees in **INR** through the Samarth portal.
- 4. If any student encounters difficulties in making the payment through the Samarth portal, they are advised to contact the Academic Office via e-mail at <u>fees@nitt.edu</u>.

Mode of Payment

All fee payments must be made exclusively through the **Samarth Student Portal** at the following link: <u>https://nitt.samarth.edu.in</u>.



Steps for Payment:

1. For Existing Users:

Log in to the Samarth portal using your credentials and proceed with the payment.

2. For 2024 Admitted Students:

• Complete new registration by creating a username and password. Refer to the Annexure for detailed instructions.

3. Navigation in Samarth Portal:

- In the left-hand pane, click on the "Student" section and navigate to the "Fee" tab.
- Select the active fee session link for **2024-25 January**.

4. Making the Payment:

- Click on the payment option, which will redirect you to the SBI Payment Gateway.
- Complete the payment using any of the available online options.

5. For Education Loans:

- For SBI Bank Education Loan, use the **SBI Branch Payment** to download the challan from the portal and make the payment.
- For Other Bank Education Loan, use the **NEFT Mode** to download the challan from the portal and make the payment through your bank.

The institute only accepts **ONLINE payments** or **NEFT payments** (via downloading the challan) through the **SAMARTH portal**. We kindly request all students and parents to cooperate for the smooth processing of fee payments.

Income-Based Tuition Fee Remission (B.Tech. & B.Arch.)

Students are instructed to submit their **income certificate** to the Fees Section and update the tuition fee amount in the **Samarth portal** before making the payment. This must be completed by the last date for fee payment as specified in the circular.

For students who have already submitted a valid income certificate, the remission amount has been verified and updated in the Samarth portal against the individual roll numbers. A communication regarding this has been sent to the institute's webmail.

Please note: Submission of the income certificate for fee remission after full fee payment will not be considered for reimbursement.

Annexure: Samarth Login Creation and Payment

Sd/-Assistant Registrar (Academic)



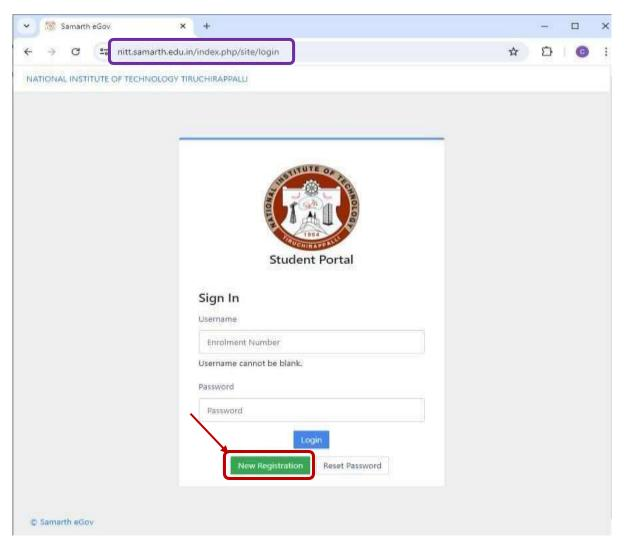
NITT-Step by step procedure for Creation of student account in Samarth Portal and fee payment.

Annexure

NITT - Creation of student account in Samarth Portal:

Enter following URL in the browser: https://nitt.samarth.edu.in/index.php/site/login

Click on New Registration button.



Student Registration form will be opened.



NITT-Step by step procedure for Creation of student account in Samarth Portal and fee payment.

Student Re	gistration Form	Select your Program
Select Programme	B.Tech. : Bachelor of Technolo × 🔹	- Enter Vour Name as par Provious Degree
Name (as on ID	DEMOICE	Enter Your Name as per Previous Degree
card)		Select Enrolment Number/Examiantion Roll
Mode of Registration	Enrolment Number	Number (Both are same)
Enrolment Number	110XXXXXX	Enter your Enrolment Number/ Examiantion Roll Number
	po dgina m	Enter captcha
	podgnam	
	Click on the text to change	Click-on Submit button
	Submit	

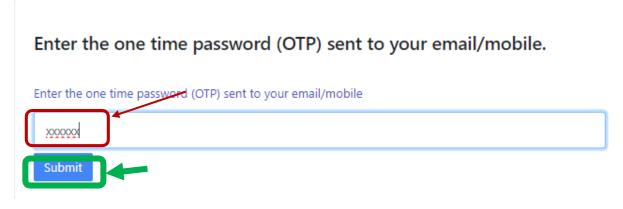
A new page will be opened. Enter your Mobile number and e-mail address (Email ID given at the Time of Admission in MIS) in the respective fields and click-on submit button.

Enter the following details to continue your registration.

inter your mobile number
966xxxxxxx
inter your email address
abc@gmail.com
Submit



Enter OTP sent to your email and click-on submit.



Set your password and click-on Submit button.

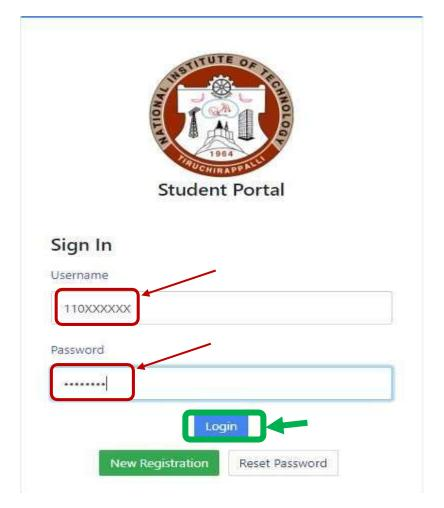
et your password	Set your pa
	Username : 110XXXXXX
assword	Password
onfirm Password	Confirm Passw
Submit	Submit

Your account is created and you may login now.

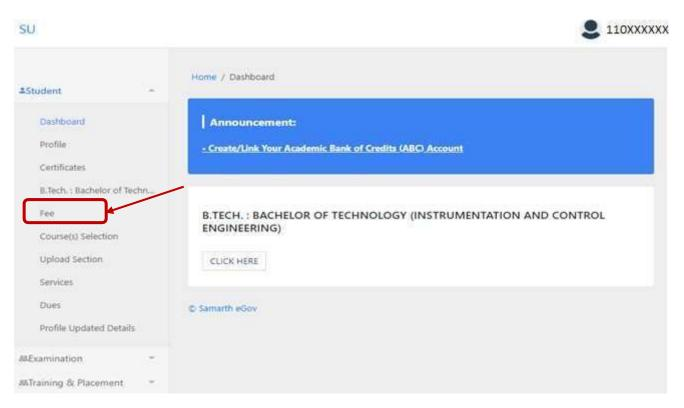


NITT - Procedure to pay Fee in Samarth Portal:

Login to your account by providing your credentials and click on login button:



After logging into the student page, select Fees from the left menu





Active fees for the current session will be visible in the page, select and proceed.

SU			8 30(12200)
43ubre -	Hanny / Fee		
Darbhard Polle Cotficies March: Mater photos, Fee	MARCH.: MASTER OF ARCHITECT	URE INTERGY EPIFCIENT AND SUSTAINABLE ARCHITECTUR	0
Conset() Matthew Optimal Section Arritics	FAQ CLICK HIRE	FEE HISTORY	ALL TRANSACTIONS
Professional Deale	Linutzia		

This screen will show the total amount to be paid for this session. For breakup details refer institute website https://www.nitt.edu/home/academics/fees_section/.



Select "click here for payment" to proceed for SBI payment Gateway

Kinders Tele for M.Arch.: Master of Architecture (Energy Efficient and Sustainable Architecture) Ribbert T Ribbert Name Ribe	
None None <th< td=""><td></td></th<>	
Internal & Reserved Level Internal & Reserve Type DODR 10 Delivery Mode Type to the Administra (Name Cycle) mail Annotation Real Number 2011/22100 Real Category Distance	
Equal Institute and the state of the state	
Module Name Tables Name Saudies Name Saudies Name	
Moder Name Tobar Name Gaussian Taxon Gaussian Taxon Address	
	instand Sustainable
Fee Details	
Peer to De paint Peer to De paint	
Notal Annual to be paid (94) 17001-00	

Select the suitable payment option of your preference.

Payment Details			
🔄 Debit/Credit Card	Please ensure that your cald is enabled for group left@ger wit file lerves wird (g-all		Order Summary
🚊 Internet Banking	Card Number	Kindly note Order No.	
una UPI 🛷 🗿 Paytin 👁 🌶		WESA 🐽 🚍 Annar	Order No.: 362_STUDENT_TERM_FEE
Name of the card holder			
RFT NEFT	Name as an card		Merchant Name: NIT Trichy
🐊 SBI Branch Payment	Expiry Date/Valid Thru	CVV/CVC 4-DBC	
	Month M Year	· 0	Amount: 57850.0
	🕢 Use your GSTIN for claiming inp	ut tax (Optional)	Processing fee:
	Pa	New	GST:
		Cancel	Total:
			APM ID: PG_TRANS 396

Students, who are availing Bank Loans, please generate challan by selecting SBI Branch Payment for those, who avail SBI bank loan and NEFT for those, who avail loan from other banks, and submit the printed Challan to the respective loan bank before the expiry date, for payment.

*If the validity of Challan is expired before payment is made, print a new Challan by following the same procedure.



To generate SBI Branch payment CHALLAN:

Debit/Credit Card	Customer Name *
🗊 Internet Banking	NA
UPI	Mobile Number *
🖻 😳 Paytm 👁 🥬	NA
NEFT	Email ID
SBI Branch	VA
Sectore .	Pay Now

SBI Branch Payment Challan		SBI Branch Payment Challan	
Bank Copy		Customer Copy	
Challan No. (ATRN)	8788585224428	Challan No. (ATRN)	8788585224428
Amount/Fee Payable	INR 22910.00	Amount/Fee Payable	INR 22910.00
Merchant Order Amount	INR 22850.00	Merchant Order Amount	INR 22850.00
Customer/Bank Charges	INR 50,85	Customer/Bank Charges	INR 50.85
GST	INR 9.15	GST	INR 9.15
Challan Expiry on	25-Jul-2024 at close of Business Hour	Challan Expiry on	25-Jul-2024 at close of Business Hour
Challan Generation Date and Time	18-Jul-2024 16:07	Challan Generation Date and Time	18-Jul-2024 16:07
Name of the Customer	DemoStudent	Name of the Customer	DemoStudent
Mobile Number	9874587458	Mobile Number	9874587458
Email Id	demostudent@nitt.edu	Email Id	demostudent@nitt.edu
Mode of Payment	SBI Branch Payment	Mode of payment	SBI Branch Payment
Customer GSTIN	NA	Customer GSTIN	A NA
2000x500x200x100x		Name of the Merchant/ Partner	NIT Trichy
Name of the Merchant/ Partner	NIT Trichy	Merchant Order/ Form no	2111 STUDENT TERM FEE
Merchant Order / Form no	2111_STUDENT_TERM_FEE	Merchant GSTIN	33AAATN5491Q1ZZ
Merchant GSTIN	33AAATN5491Q1ZZ	Additional	Datalla
5			2
CBS SBI Branch Navigation, 1. Apps>Si>Under Service Integration,clic SBIePay>Enter Challan No*> Fetch> Conf No(25digit)			

To generate NEFT CHALLAN:

table the Card for Card not Present Train	tsaction.	
Payment Details		
그걸 Debit/Credit Card	Mobile Number *	Order Summary
Internet Banking	NA	Kindly note Order No.
UPI 🐠 😋 Pavim 😋 🌶	Email ID	Order No.: 362_STUDENT_TERM_FEE
NEFT	Use your GSTIN for claiming input tax (Optional)	Merchant Name:
SBI Branch Payment	Pay Now	NIT Tricby
- see contract of a contract	Cancel	Amount: 57850.00
		Processing fee: 12.71 INF
		GST: 2.29 INF
		Total: 57865.00 INR
		APM ID PG_TRANS_396

NEFT CHALLAN (No RTGS)		NEFT CHALLAN (No RTGS)	
Bank Copy		Customer Copy	
Chailan No. (ATRN)	1165805219913	Challan No. (ATRN)	1165805219913
Amount Payable	INR 57865.00	Amount Payable	INR 57865.00
Morchant Order Amount		Morchant Order Amount	IIIR 57850.00
Customer Charges	IMR 12.71	Customer Charges	INR 12.71
GST	INR 2,29	GST	HIR 2.29
Challan Expiry on	14 Jul 2024 at close of business hours	Challan Expiry on	14 Jul 2024 at close of besiness hours
Challan generation Date and Time	07-Jul-2024 10:47	Challan generation Date and Time	07-Jul-2024 10:47
Account Number	AGG1165805219913	Account Number	4GG1165805219913
Beneficiary Hame	SBI@PAY NEFT	Beneficiary Hame	SBI@PAY NEFT
Branch Name	SBECAPITAL MARKET BRAHCH MUMBAI	Branch Name	SBI CAPITAL MARKET BRAHCH MUMBAL
IFSCCode	SB00011777	IFSCCode	58110011777
Hanvo of the Customer	NA I	Hame of the Customer	14
Nobile Number	911111111	Nobile Humber	911111111
Emeil Id	demostudent@nitt.edu	Email. Id	demostudent@witt.edu
Customer GSTBI	104	Customer 657IN	
Hamo of the Worchant/ Partner	10T Trichy	Hame of the Norchant/ Partner	HIT Trichy
Merchant Order No	362_STUDENT_TERM_FEE	Werchant Order Ho	362_STUDENT_TERM_FEE
Marchant GSTIN	33AAAT)15491Q1ZZ	Worchant GSTIN	33AAATH5491Q1ZZ
Additto	nal Details	Additio	nal Details
Instructions:		Instructions:	
1.NEFT to be paid at non SBI Branch or onli 2. Incorrect Amount and Account no. will be		1.NEFT to be paid at non SBI Branch or onli 2.Incorrect Amount and Account no. will lo	

The institute had integrated the Payment Gateway of SBI Bank, the amount paid will be reflected in theInstitute bank statement after **Transaction day +1 day**.

After successful payment, you can download the Fee receipt from the link fee history.

\$0			8
Albuint -	nore cher Fee		
Saffard Nofa Ortflate Nation State of Article	MARCH. : MASTER OF ARCHITECT	URE (ENERGY EFFICIENT AND SUSTAINABLE ARCHITECTURE	L.
County) infection Spinol Sector Devices	RAQ CLOCK HERE	FEE HISTORY CLICK HERE	ALL TRANSACTIONS
ton Note taxand tonin Alizantitist Alizantitist Parentet	E Seneti eller		