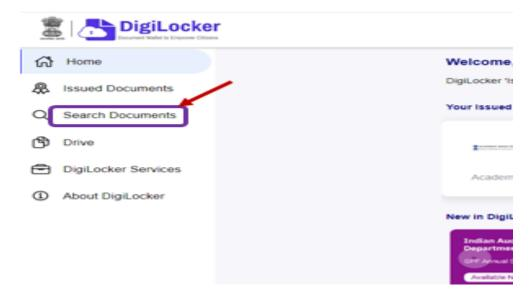
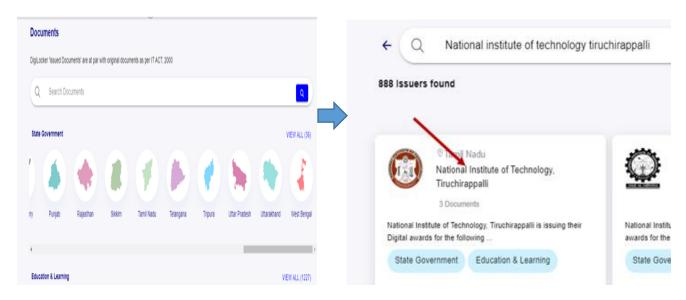
Steps to Download - NIT, Tiruchirappalli issued certificates in DigiLocker

Step 1: Login to your DigiLocker account.

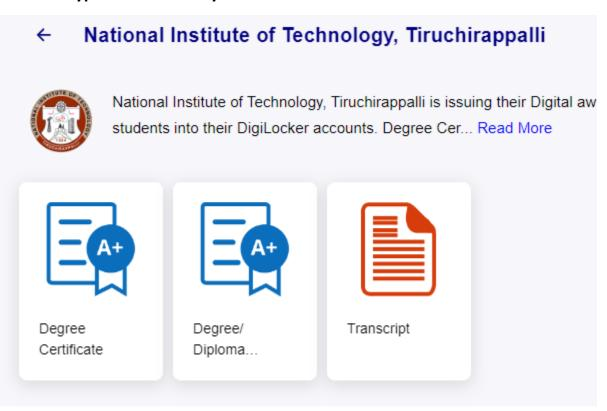
Step 2: DigiLocker Homepage - Click on Search Documents on the left panel of the page



Step 3: Enter "National Institute of Technology, Tiruchirappalli" in Search Documents and select the institute.

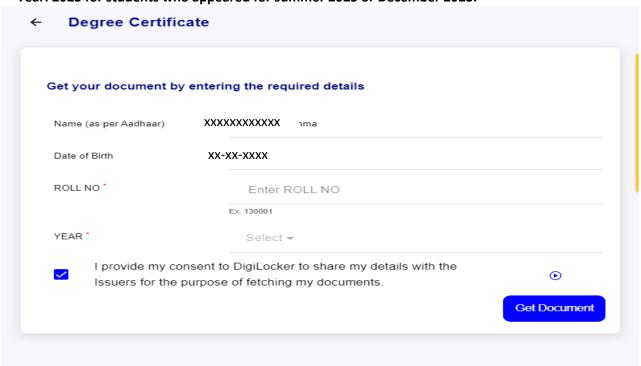


Step 4: Select the type of certificate you wish to download



Step 5: For Degree certificate, enter your roll number and year (year of exam you last appeared) and click on Get Document.

Year: 2024 for students appeared in exams in May 2024 or summer 2024. Year: 2023 for students who appeared for summer 2023 or December 2023.



Step 6: For Degree/ Diploma Marksheet, enter your roll number, registration number (same as roll number), semester and year as year of exam conducted for that semester and click on Get Document.

Get your document by	entering the required details	
Name (as per Aadhaar)	XXXXXXXXXXX hma	
Roll No *	Enter Roll No	
	Ex. 205121001	
Registration No *	Enter Registration No	
	Ex. 205121001	
Semester *	Select ▼	
Year *	Select ▼	

Step 7: For Transcript, enter your roll number, registration number (same as roll number) and year (year of exam you last appeared) and click on Get Document.

