# i-collect Pay your Fees online

(url: http://www.onlinesbi.com)



Be happy





N. ARUMUGAM (FUTURE BANKING TEAM)

## i – collect imp features

- User friendly
- Anywhere & any time
- No need to fill up the challans
- No queue
- 24\*7 fees paying facilities
- Immediate e-receipt

- The following slides will tutor step by step guide to make payment of your college fees.
- The total amount + additional Rs.10/- will be debited into the account



Home Products and Services How Do I Security Tips Sitemap

#### You are here: Bill Payment

#### Service Offerings

- Corporate Banking
- Netbanking for Visually Challenged
- Secure Card Transactions
- NRI Services
- Foreign Travel Card
- SBI Express Remit
- OnlineSBI Global
- Bill Payment
- · Online Shopping
- Mobile Banking Services
- SBI Credit Card

#### e-TDR/e-STDR

Open Term deposit accounts online and get receipts instantly. Know More...



#### SBI e-Tax

Pay Direct, Indirect & State Govt, taxes online anywhere, anytime. Know More...



#### Demat/ ASBA

ASBA facility with OnlineSBI, Know more Demat & Trading A/c.



#### To Pay Fee Online:

- Visit the Staff Selection Commission and/or Union Public Service Commission portal respectively for fee payment of SSC and UPSC examination fee. You are displayed the SSC and UPSC site.
- 2. Select the Examination and fill up the required details in registration Part I & Part II.
- Select SBI for payment from the list of Banks in the payment options. You will be redirect pdf to the OnlineSBI login page.
- 4. Enter your Internet Banking username and password. If your credentials are valid, you can proceed to select the account from which you wish to make payment.
- 5. Once the payment is made, you will be redirected to the SSC/ UPSC site where you will be provided with a link to print e-challan for successful transaction.

### Click the Personal Banking Button

#### Login

Personal Banking

Corporate Banking

SBIF.A.S.T

#### Trouble Accessing Login page?

If you have trouble accessing the login page

Click here ▶▶

#### How secure & safe is OnlineSBI?

Now OnlineSBI is secured with Extended Validation - SSL (EV-SSL) Certificate!

More ▶▶





details.

Call Us Toll Free at 1800 112211 or

1800 425 3800 (accessible from landlines and

deposit, advances & services. Your

mobile phones) For round the clock information on

account balances & transaction







Home Products & Services

#### Please ensure the following before logging in

- URL address on the address bar of your internet browser begins with "https"; the letter 's' at the end of "https" means 'secured'.
- Look for the padlock symbol either in the address bar or the status bar (mostly in the address bar) but
  not within the web page display area. Verify the security certificate by clicking on the padlock.
- The address bar has turned to green indicating that the site is secured with an SSL Certificate that
  meets the Extended Validation Standard.(Available in IE 7.0 and above, Mozilla Firefox 3.1 and above,
  Opera 9.5 and above, Safari 3.5 and above, Google chrome).
- Do not enter login or other sensitive information in any pop up window.

#### Beware of Phishing attacks

- Phishing is a fraudulent attempt, usually made through email, phone calls, SMS etc seeking your personal and confidential information.
- State Bank or any of its representative never sends you email/SMS or calls you over phone to get your
  personal information, password or one time SMS (high security) password. Any such e-mail/SMS or
  phone call is an attempt to fraudulently withdraw money from your account through literarchithe Button
  Never respond to such email/SMS or phone call. Please report immediately on
  report.phishing@sbi.co.in if you receive any such email/SMS or Phone call. Immediately change your
  passwords if you have accidentally revealed your credentials.
- More security tips

Continue to Login







**Products & Services** Home

Login Res	Virtual Keyboard	Give your use	t	5 q	rtual % 9 e	Key ^ 1	) 4 w	# 6	~	* 2	(	8.	_ 8	\$	!
User Name *  Password *  Enable \ Login Res  For better security use the Onl	Virtual Keyboard		t	5 q	70	^ 1	4	6	7	2	3 (	8.	_	\$	!
Password *  Enable \ Login Res  For better security use the Onl		Give your Pa	t g	q	9 e	1 r	4	6	7	2	3	0	8	=	
☐ Enable V  Login Res  For better security use the Onl		Give your Pa	t g	q	е	r	107								
<b>Login Res</b> For better security use the Onl		Give your Pa	g	_			24	0	ĺ	р	u	У	}	{	
For better security use the Onl	eset	Give your Pa		5.	f	a	d	k	1	h	j	[	1	1	,
			asswc	rd	V	Z	b	m	n	:	<	>	1	"	
	nline Virtual Keyhoard to	login More		CAF	SLO	СК			C	LEAF	2		,	?	
phone to e-mail/SI Internet E report.ph	o get your personal info SMS or phone call is an t Banking. Never respor phishing@sbi.co.in if yo	y of its representative ne ormation, password or o n attempt to fraudulently nd to such email/SMS or ou receive any such emai ntally revealed your cred	ne time S withdraw phone ca il/SMS or	MS (I mon II. Pla Phon	high s ey fr ease ie cal	secu om y repo II. Im	rity) p our a irt imi	assw ccour media	ord. <i>i</i> nt thr ately	Any s ough on	1				

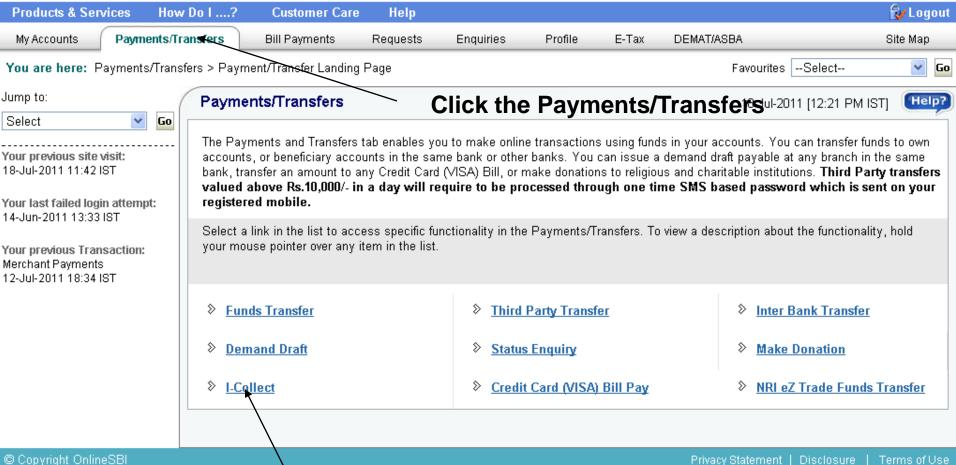


- > Mandatory fields are marked with an asterisk (\*)
- Do not provide your username and password anywhere other than in this page
   Your user name and password are highly confidential. Never part with them. SBI will never ask for this information.





Welcome: Mr. ARUMUGAM N



#### Click the i-collect Button

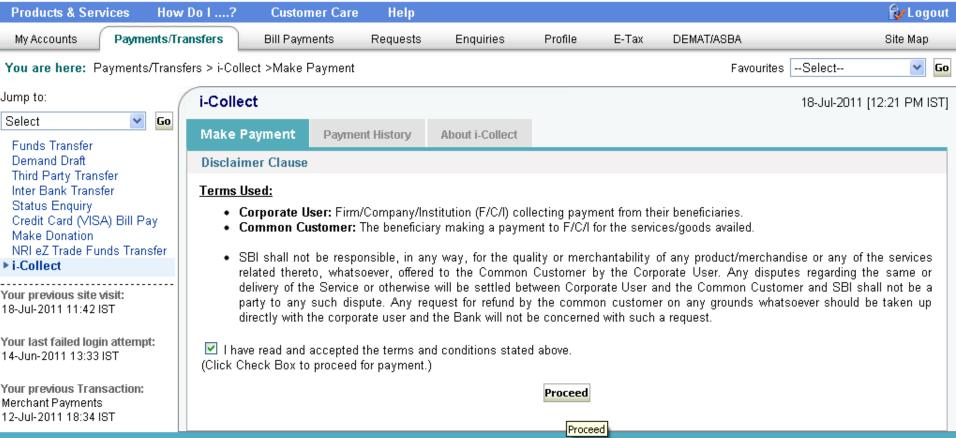


Online SBI

Terms of Use

Welcome: Mr. ARUMUGAM N

Privacy Statement | Disclosure



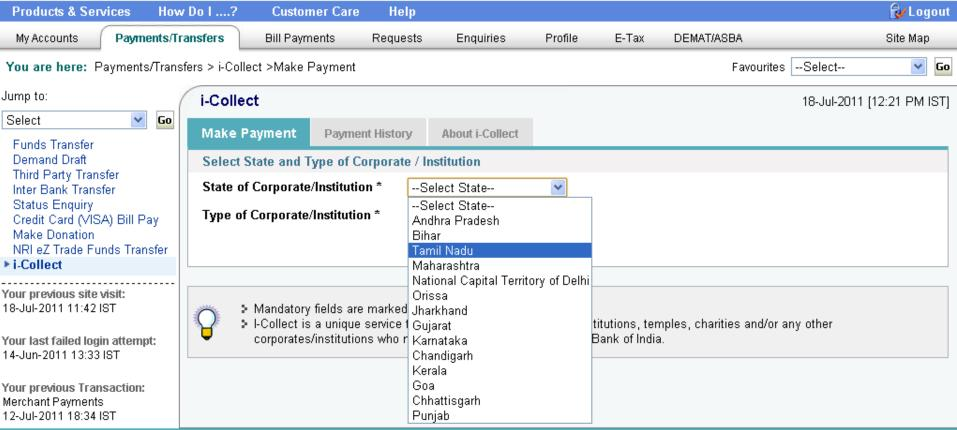


Ordine SBI

Terms of Use

Welcome: Mr. ARUMUGAM N

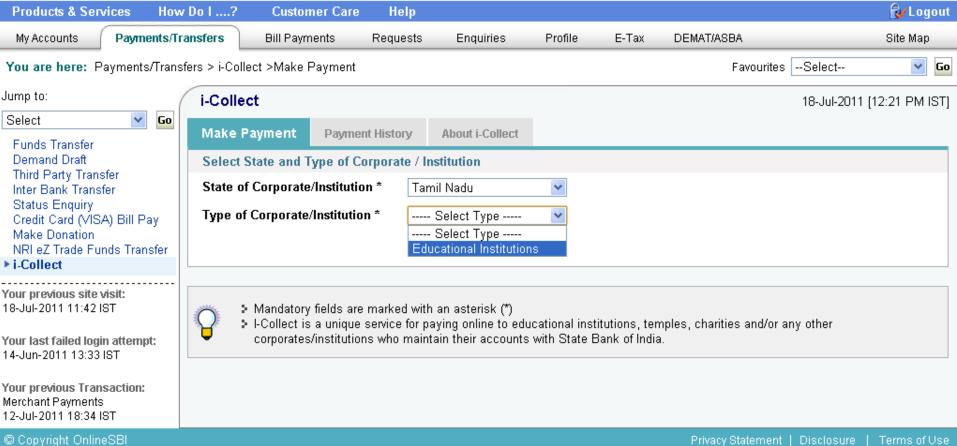
Privacy Statement | Disclosure







Welcome: Mr. ARUMUGAM N





#### About OnlineSBI | Registration Forms | Net Banking Branches







Welcome: Mr. ARUMUGAM N

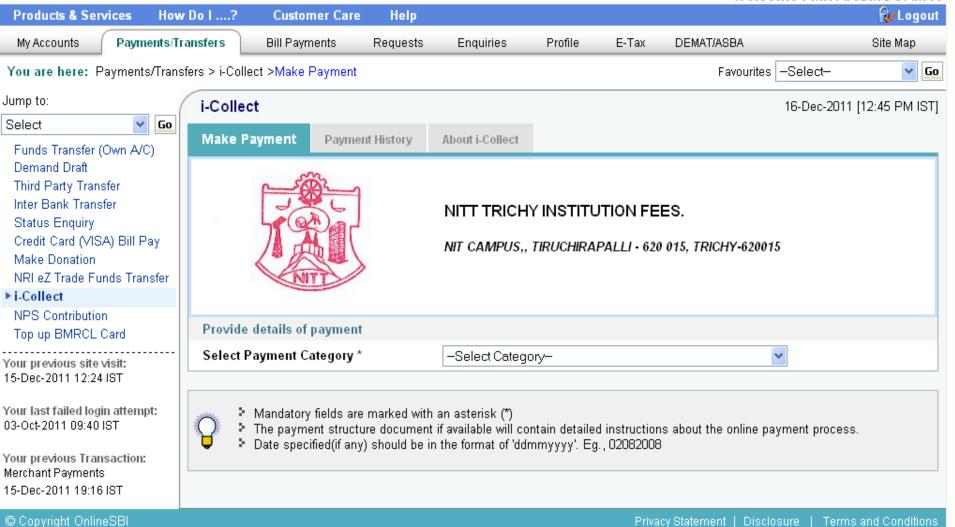
Products & Services Ho	ow Do I?	Customer Car	e Help						<b>€</b> ∕ Logout
My Accounts Payments	Transfers	Bill Payments	Requests	Enquiries	Profile	E-Tax	DEMAT/ASBA		Site Map
You are here: Payments/Tra	nsfers > i-Col	lect >Make Payment	t				Favourites	-Select-	Go
ump to:	i-Colle	ct						16-Dec-2011	[12:44 PM IST]
Select Go Funds Transfer (Own A/C) Demand Draft	Make		ent History	About i-Collect					
Third Party Transfer Inter Bank Transfer Status Enquiry Credit Card (VISA) Bill Pay Make Donation NRI eZ Trade Funds Transfer I-Collect NPS Contribution Top up BMRCL Card  Your previous site visit: 5-Dec-2011 12:24 IST  Your last failed login attempt: 13-Oct-2011 09:40 IST	Educati	from Educational li	ame	–Select E HOSTEL INDIAN IN NITT TRI NITT TRI		nstitutions— ENT OFFIC OF TECHNO OTION FE	E, IIT MADRAS DLOGY MADRAS		
our previous Transaction: Merchant Payments 5-Dec-2011 19:16 IST									
D Convright OnlineSBI						Priva	cy Statement I Disclor	sure I Terms	s and Conditions

.





Welcome: Mr. ARUMUGAM N























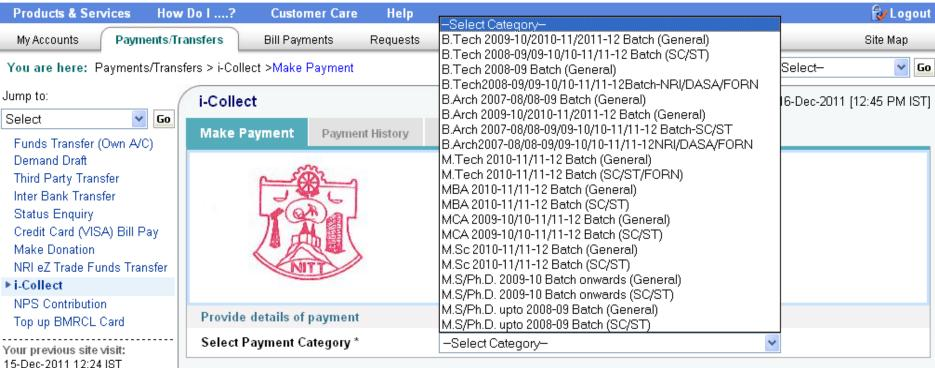


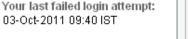


#### About OnlineSBI | Registration Forms | Net Banking Branches



Welcome: Mr. ARUMUGAM N





Your previous Transaction: Merchant Payments 15-Dec-2011 19:16 IST

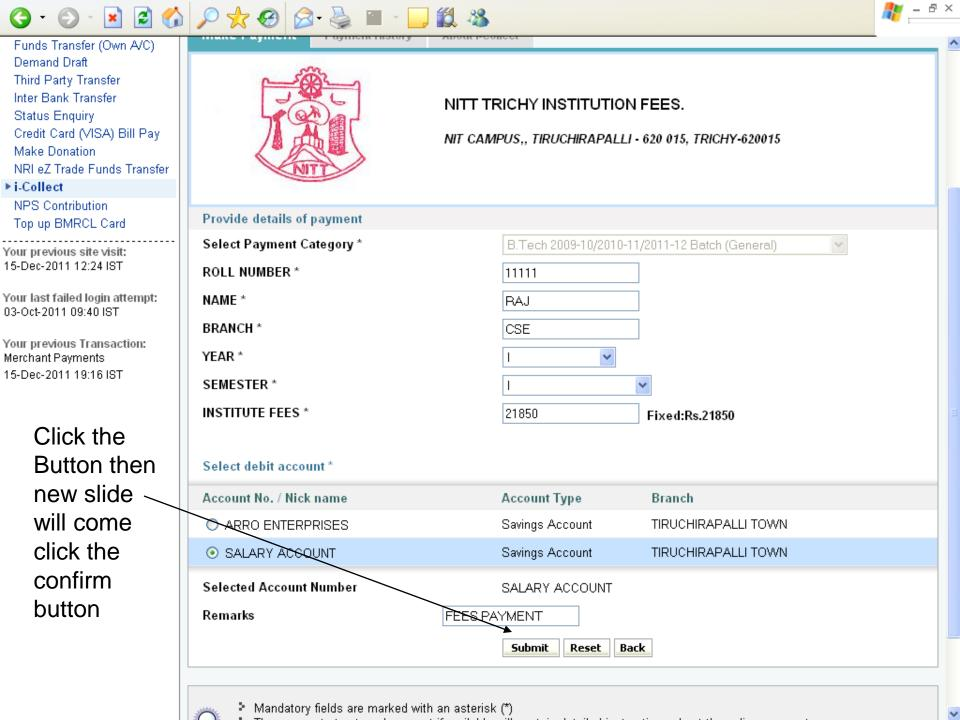


- Mandatory fields are marked with an asterisk (\*)
- The payment structure document if available will contain detailed instructions about the online payment process.
- Date specified(if any) should be in the format of 'ddmmyyyy'. Eq., 02082008.

Copyright OnlineSBI

Privacy Statement | Disclosure |

Terms and Conditions



Once you Click the Confirm Button your A/c will be debited and the Fees will be paid to the college account. Rs.10/- will be detected towards service charges. Kindly make sufficient provision of funds. Use the following link to make the payment.

http://www.onlinesbi.com/

